

Model: C825E5A

Powered by CUMMINS





Generator Specification

Service	PRP(1)	ESP ₍₂₎
Power (kVA)	750	825
Power (kW)	600	660
Rated speed (r.p.m)	1500)
Standard voltage (V)	400/20	30V
Rated at power factor(cos phi)	0.8	





AGG Power gensets are compliant with ISO 9001 and CE standard, which include the following directives:

- 2006/42/EC Machinery safety.
- 2006/95/EC Low voltage
- EN 60204-1: 2006+A1: 2009, EN ISO 12100: 2010, EN ISO 13849-1: 2008, EN 12601 : 2010

(1) PRP (Prime Power):

According to ISO8528-1, prime power is the maximum power available during a variable power sequence, which may be run for an unlimited number of hours per year, between stated maintenance intervals. The permissible average power output during at 24 hours period shall not exceed 80% of the prime power. 10% overload available for governing purposes only.

(2) ESP (Standby Power):

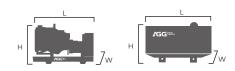
According to ISO 8528-1, It is defined as the maximum power available, under the agreed operating conditions, for which the generating set is capable of delivering for up to 500 hours of operation per year (of which no more than 300 hours for continuative use) with the maintenance intervals and procedures being carried out as prescribed by the manufacturers. No overload capability is available.

Powers	ES	P	PF	RP	Standby
Voltage (V)	KVA	KW	KVA	KW	Amps
415/240	825	660	750	600	1147.8
400/230	825	660	750	600	1190.8
380/220	825	660	750	600	1253.5

Performand	ce Data	
Model		C825E5A
En	igine brand	Cummins
En	igine model	VTA28G6
Spee	d control type	ECM
Phase		3
Control system		Digital
Starte	r motor voltage	24V
Frequency		50HZ
Engine speed (RPM)		1500
	100% standby power	-
Fuel	100% prime power	195
Consumption	75% prime power	140
(L/H) 	50% prime power	91

Standard reference Conditions

Note: Standard reference condition $25\,^\circ\!\!\!\!\mathrm{C}$ (77 $^\circ\!\!\!\mathrm{F}$) air inlet temp, 100m(328ft) A.S.L 30% relative humidity. Fuel consumption dat with diesel fuel with specific gravity of $0.85\ \mathrm{and}$ conforming to BS 2869: 1998, Class A2



Dimension and Weight		
Dimension	Open	Silent
Length (L)	3980mm	6058mm
Width (W)	1880mm	2438mm
Height (H)	2205mm	2591mm
Net Weight	-	-
Fuel Tank (L)	-	-



■ Engine Specification: VTA28G6

Basic technical data	
No. of cylinders	12
Cylinder arrangement	40° Vee
Cycle	4 stroke
Induction system	Turbocharger
Compression ratio	13.1:1
Bore	140mm
Stroke	152mm
Displacement	37.8L
Engine idle speed	575-650 RPM
Approximate engine weght	2990kg

Cooling system	
Coolant capacity-engine	80L
Maximum coolant friction	
head external to engine:	
-1800 rpm	/
-1500 rpm	55 kPA
Maximum static head of coolant	
above engine crank centerline	18.3m
Standard Thermostat	
(Modulating) Range	82 -93
Minimum Pressure Cap	69kPa
Maximum Top Tank Temperature	
for Standby / Prime Power	104

Fuel system	
Injection system	Cummins PT
Governor type	Electronic
Maximum restriction at lift pump	448I/h
Maximum Restriction at PT Fuel Inje	ction Pump
with Clean Fuel Filter.	102mmHG
with Dirty Fuel Filter	203mmHG

Air intake system	
Maximum intake air restriction	
with heavy duty air cleaner:	
-Dirty element	25 in H2O
-Clean element	15 in H2O

Lubrication system		
Engine oil pressure for engine		
protection devices:		
Idle speed(Minimum)	138kPa	
— Governed speed(Maximum)	345-621kPa	
Maximum oil temperature	121 ℃	
Oil Capacity with OP 5127 Oil Par	n :	
High - Low	68-61 L	

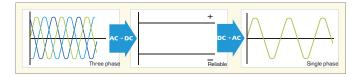
Electrical system	
Cranking motor (Heavy duty,	
positive engagement	24V
Battery charging system,	
negative ground	35ampere
Maximum allowable resistance	
of cranking circuit	0.002 ohm
Minimum recommended battery	
capacity- cold soak	1800 CCA

General installation	Prime power
Gross engine power output	733kw
Piston speed	7.6m/s
Friction horsepower	58KW
Engine water flow to engine	12.21/min
Intake air flow	914L/S
Exhaust gas flow	2212L/min
Exhaust gas temperature	489℃
Radiated heat to ambient	90KW
Heat rejection to coolant	575KW
Heat rejection to fuel	TBD

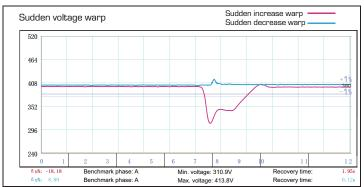


Alternator Specification

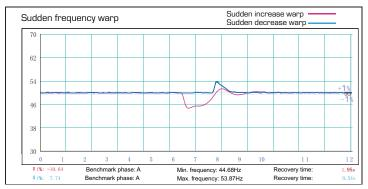
Alternator		
Number of phase	3	
Power factor (Cos Phi)	0.8	
Poles	4	
Winding Connections (standard)	Star-serie	
Terminals	12	
Insulation type	H class	
Winding Pitch	2/3	
IP rating	IP23	
Excitation system	Self-excited	
Bearing	Single bearing	
Coating Va	Vacuum impregnation	
Voltage regulator	A.V.R	
Couping	Flexible disc	



Emergency voltage curve



Emergency frequency curve



Options

Engine	Alternator	Generator Sets	Fuel System
 Water Jacket Pre-heater Fuel heater 	 Winding Temp measuring Instrument Alternator Pre-heater PMG Anti-damp and anti-corrosion treatment Anti-condensation heater Winding and bearing RTD 	 Tools with the machine Extended range fuel tank Bunded fuel tank 	 Low fuel level alarm Automatic fuel feeding system Fuel T-valves
Canopy	Lub oil system	Cooling System	Control Panel
Rental type CanopyTrailer	Oil Pre-heaterOil temp sensor	Front heat protection	 Remote control panel ATS Synchronizing controller Adjustable earth leakage relay

Control Panel

Configuration

- Emergency stop button
- Protection MCB
- Battery charger
- Integrated aviation plug
- ATS connection
- Digital control module

Features

- 3 phase generator set monitoring
- Support of engines equipped with electronic control unit.
- Comprehensive diagnostic message
- Automatic or manual start/stop of the gensets
- Push buttons for simple control, lamp test
- Graphic back-lit LCD display
- Parameters adjustable via keyboard or PC
- Mains measurements (50HZ/60HZ)
- Generator measurements (50HZ/60HZ)
- Comprehensive shutdown or warning on fault condition
- 3 phase Generator protections
 - Over-/under voltage
 - -Over-/under frequency
 - -Current/voltage asymmetry
 - -Over current/overload
- 3 phase AMF function
 - Over-/under frequency
 - Over-/under voltage
 - Voltage asymmetry
- Configurable analog inputs
- Battery voltage, engine speed (pick-up) measurement
- Configurable programmable binary inputs and outputs
- Warm-up and cooling functions
- Generator C.B. and Mains C.B. control with feedback and return timer
- RS232 interface
- Modem communication support
- Hours counter
- Sealed to Ip65
- Event log

Benefits

- Less wiring and components
- Integrated solution
- Less engineering and programming
- User friendly set-up and button layout
- Module can be configured to suit individual applications
- PC software for simplified configuration
- Wide range of communication capabilities

Operation conditions

- Operation temp: -20 $^{\circ}$ C to + 70 $^{\circ}$ C
- Storage temp: -30 °C to + 80 °C
- Operating humidity: 95% w/o condensation
- Vibration : 5-25Hz, ± 1.6 mm
 - 5-100Hz, a=4g
- Shocks: a= 500m/s²

Options

- Ethernet interface (Remote monitoring and control)
- GSM modem/wireless internet (Remote monitoring and control)
- RS232-RS485 Dual port interface
- Synchronizing control panel
- Distribution board with sockets kit and power busbar
- Battery trickle charge ammeter
- Earth leakage protection
- Earth fault protection
- Low fuel level alarm
- Low fuel level shutdown
- High fuel level alarm
- Fuel transfer system control
- Low coolant level shutdown
- High lube oil temp shutdown
- Overload via alarm switch on breaker
- Engine coolant heater controls
- Control panel heater
- Speed adjust switch
- Oil temp displayed on LCD screen
- Additional 8 inputs and outputs

AGG UK | AGG China | AGG USA | AGG UAE info@aggpower.co.uk | www.aggpower.co.uk



in Follow us @linkedin.com/company/agg-power
Follow us @ AGGPOWER

All information in the document is substantially correct a the time of printing but may be subsequently altered by the company.

Distributed by