

Powered by VOLVO PENTA





Generator Specification

Service I	PRP(1)	ESP(2)
Power (kVA)	200	220
Power (kW)	160	176
Rated speed (r.p.m)	180	0
Standard voltage (V)	400/2	30V
Rated at power factor(cos phi)	0.8	



AGG Power gensets are compliant with ISO 9001 and CE standard, which include the following directives:

- 2006/42/EC Machinery safety.
- 2006/95/EC Low voltage
- EN 60204-1: 2006+A1: 2009, EN ISO 12100: 2010, EN ISO 13849-1: 2008, EN 12601 : 2010

(1) PRP (Prime Power):

According to ISO8528-1, prime power is the maximum power available during a variable power sequence, which may be run for an unlimited number of hours per year, between stated maintenance intervals. The permissible average power output during at 24 hours period shall not exceed 80% of the prime power. 10% overload available for governing purposes only.

(2) ESP (Standby Power):

According to ISO 8528-1, It is defined as the maximum power available, under the agreed operating conditions, for which the generating set is capable of delivering for up to 500 hours of operation per year (of which no more than 300 hours for continuative use) with the maintenance intervals and procedures being carried out as prescribed by the manufacturers. No overload capability is available.

Powers	ES	P	PR	P	Standby
Voltage (V)	KVA	KW	KVA	КW	Amps
480/277	220	176	200	160	264.6
440/254	220	176	200	160	228.7
380/220	220	176	200	160	334.3
220/127	220	176	200	160	577.4
208/120	220	176	200	160	610.7

Performance Data			
Model		V220D6	
Er	igine brand	Volvo Penta	
En	igine model	TAD732GE	
Spee	d control type	Electronic	
	Phase	3	
Control system		Digital	
Starter motor voltage		24V	
Frequency		60HZ	
Engine speed (RPM)		1800	
	100% standby power	220	
Fuel Consumption (g/kwh)	100% prime power	218	
	75% prime power	217	
	50% prime power	225	

Standard reference Conditions

Note: Standard reference condition 25 $^\circ$ (77 $^{\rm F}$) air inlet temp, 100m(328ft) A.S.L 30% relative humidity. Fuel consumption dat with diesel fuel with specific gravity of 0.85 and conforming to BS 2869: 1998 , Class A2



Dimension and Weight			
Dimension	Open	Silent	
Length (L)	2650 mm	3870mm	
Width (VV)	1125 mm	1150mm	
Height (H)	1755 mm	2112mm	
Net Weight	1700 KG	2541 KG	
Fuel Tank (L)	350 L	342 L	



Engine Specification: TAD732GE

General data		
No. of cylinders	6	
Cylinder arrangement	In-line	
Cycle	4 stroke	
Displacement	7.15 L	
Bore	108 mm	
Stroke	130 mm	
Compression ratio	18:1	
Dry weight	785 kg	
Wet weight	826 kg	

Inlet / Exhaust Data	
Max. intake restriction	3.5 kPA
Heat rejection to exhaust	
- standby power	165 kW
- prime power	142 kW
Exhaust gas temp after turbine at	
- standby power	530 °C
- prime power	510 °C
Max. back pressure in exhaust line	З kPA
Exhaust gas flow at:	
- standby power	37.2 m 3 /min
- prime power	31.8 m 3 /min

Cooling system	
Fan diameter	770mm
Fan power consumption	4.2 kW
Fan drive ratio	1:1.0
Coolant capacity-engine	9.8 L
Coolant capacity-std radiator	27.3 L
Coolant pump(drive/ratio)	1:1.73
Coolant flow with standard system	3 L/S
Intercooler core area(std.size)	0.46 m²
Intercooler core thickness(std.size)	50 mm
Thermostat-start to open	87 °C
Thermostat-fully open	100kPa
Pressure cap setting on standard radiator	90kPa
Max. static pressure head	113 °C
Shutdown switch setting	70 kPA
Standard pressure cap setting	90 kPA
Max. top tank temp	105 °C
Shutdownswitch setting	113°C

Fuel system	
Total fuel flow	450 L/H
Feed pump max suction head	500 kPA
Feed pump pressure	0.005 mm
Fuel filter micron micron size	0.063 mm
Governor type/make, standard	Heinzmann/EDC 4
Injection timing std.	2. 5°B.T.D.C


Lubrication system	
Oil consumption	
- standby power	0.09 L/H
- prime power	0.09 L/H
Oil system capacity-include filters	34 L
Oil sump capacity-max.	31 L
Oil sump capacity- min.	24 L
Oil change intervals	500 H
Oil pressure at rated speed	520 kPA
Lubrication oil temp in oil sump	110°C
Oil filter micron size	0.012 mm

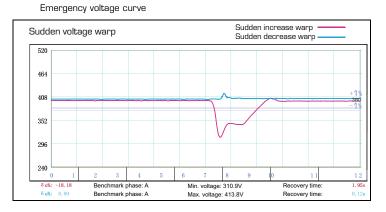
Electrical system	
Voltage	24 V
Alternator make/output	lskra/55
Starter motor	5 kW



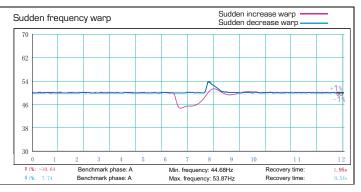
Alternator Specification

Alternator		
Number of phase	3	
Power factor (Cos Phi)	0.8	
Poles	4	
Winding Connections (standard	d) Star-serie	
Terminals	12	
Insulation type	H class	
Winding Pitch	2/3	
IP rating	IP23	
Excitation system	Self-excited	
Bearing	Single bearing	
Coating	Vacuum impregnation	
Voltage regulator	A.V.R	
Couping	Flexible disc	





Emergency frequency curve



Options

Engine	Alternator	Generator Sets	Fuel System
Water Jacket Pre-heaterFuel heater	 Winding Temp measuring Instrument Alternator Pre-heater PMG Anti-damp and anti-corrosion treatment Anti-condensation heater Winding and bearing RTD 	 Tools with the machine Extended range fuel tank Bunded fuel tank 	 Low fuel level alarm Automatic fuel feeding system Fuel T-valves
Canopy	Lub oil system	Cooling System	Control Panel
Rental type CanopyTrailer	 Oil Pre-heater Oil temp sensor 	• Front heat protection	 Remote control panel ATS Synchronizing controller Adjustable earth leakage relay



Control Panel

Configuration

- Emergency stop button
- Protection MCB
- Battery charger
- Integrated aviation plug
- ATS connection
- Digital control module

Features

- 3 phase generator set monitoring
- Support of engines equipped with electronic control unit
- Comprehensive diagnostic message
- Automatic or manual start/stop of the gensets
- Push buttons for simple control, lamp test
- Graphic back-lit LCD display
- Parameters adjustable via keyboard or PC
- Mains measurements (50HZ/60HZ)
- Generator measurements (50HZ/60HZ)
- Comprehensive shutdown or warning on fault condition
- 3 phase Generator protections
 - Over-/under voltage
 - -Over-/under frequency
 - -Current/voltage asymmetry
- -Over current/overload
- 3 phase AMF function
- Over-/under frequency
- Over-/under voltage
- Voltage asymmetry
- Configurable analog inputs
- Battery voltage, engine speed (pick-up) measurement
- Configurable programmable binary inputs and outputs
- Warm-up and cooling functions
- Generator C.B. and Mains C.B. control with feedback and return timer
- RS232 interface
- Modem communication support
- Hours counter
- Sealed to Ip65
- Event log



AGG UK | AGG China | AGG USA | AGG UAE

info@aggpower.co.uk | www.aggpower.co.uk

- f Follow us @facebook.com/aggpowergroup
- in Follow us @linkedin.com/company/agg-power
- Follow us @ AGGPOWER

$\label{eq:alpha} All information in the document is substantially correct a the time of printing but may be subsequently altered by the company.$

Benefits

- Less wiring and components
- Integrated solution
- Less engineering and programming
- User friendly set-up and button layout
- Module can be configured to suit individual applications
- PC software for simplified configuration
- Wide range of communication capabilities

Operation conditions

- Operation temp: -20 $^\circ\!C$ to + 70 $^\circ\!C$
- Storage temp: -30 °C to + 80 °C
- Operating humidity: 95% w/o condensation
- Vibration : 5-25Hz, ± 1.6 mm
 - 5-100Hz, a=4g
- Shocks: a= 500m/s²

Options

- Ethernet interface (Remote monitoring and control)
- GSM modem/wireless internet (Remote monitoring and control)
- RS232-RS485 Dual port interface
- Synchronizing control panel
- Distribution board with sockets kit and power busbar
- Battery trickle charge ammeter
- Earth leakage protection
- Earth fault protection
- Low fuel level alarm
- Low fuel level shutdown
- High fuel level alarm
- Fuel transfer system control
- Low coolant level shutdown
- High lube oil temp shutdown
- Overload via alarm switch on breaker
- Engine coolant heater controls
- Control panel heater
- Speed adjust switch
- Oil temp displayed on LCD screen
- Additional 8 inputs and outputs

Distributed by